Unveiling network intelligence:

Leveraging GFI ClearView for enhanced GFI KerioControl policies





Introduction

In today's dynamic and interconnected digital landscape, effective network management and security have become paramount. The intricate interplay between gaining real-time insights into network activities and promptly translating those insights into decisive actions lies at the heart of modern cybersecurity. This document delves into a powerful symbiotic relationship between two cutting-edge solutions: GFI ClearView and GFI KerioControl.

Example use cases

Efficient bandwidth utilization hinges on two key actions:

- 1. Creating bandwidth thresholds for unrestricted traffic—be it user-specific or company-wide.
- **2.** Establishing bandwidth reservations for mission-critical applications.

#1 Controlling throughput peaks by non-critical applications

		Data (MB)	Top 30 Inbound Application Group				
Name	Packets		Throughput (kbps)		Flows	RTT (ms)	
[-] Hide Details			Average	Max			
GFI Products	1362698153	1919432.337	473.03	614040.34	1653	128	
Social Networking	240479290	300250.544	933.77	29746.08	547	134	
Web	446026750	206028.255	46.15	335043.23	17188	132	

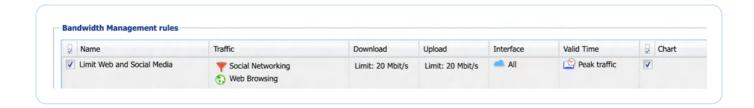
As depicted in the GFI ClearView image above, the top three inbound application groups exhibited peak throughput usage values as follows (throughput in kbps - maximum):

- 614 Mbps GFI Products
- 29 Mbps Social Networking
- 335 Mbps Web

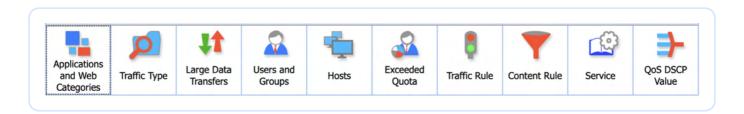
This indicates that during peak loads, critical applications might have suffered performance setbacks due to the load placed by these non-critical applications. To circumvent this, a QoS policy can be configured within KerioControl, especially during peak usage times. The following presents a sample policy:



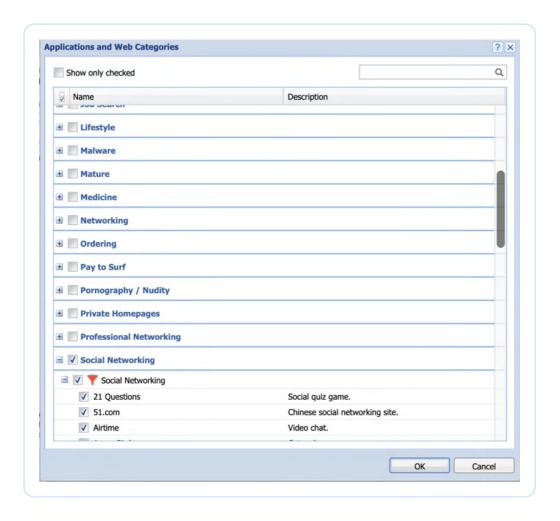
3 Unveiling network intelligence: Leveraging GFI ClearView for enhanced GFI KerioControl policies



It's important to note that while the above example showcases only three categories, a real-world environment would involve multiple application types. GFI KerioControl seamlessly manages such complexity, boasting the ability to identify thousands of applications and websites. It facilitates the creation of QoS policies across various categories.



Within the Application and Web Categories, you have over 140 categories (P2P, Streaming, Music, Television, social networking, etc.), each with dozens of individual applications and websites.



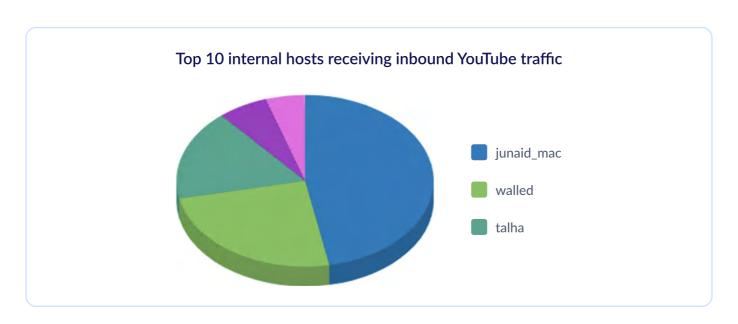


#1.1 Enhancing the above scenario

Often, instances of undesirable behavior—such as excessive social networking usage—stem from a handful of applications or users. GFI ClearView's interactive graphs empower deeper investigation into such behaviors. For instance, by clicking on "Social Networking," you can uncover specific problematic applications within that group and further identify users or hosts engaging excessively.

				Top	30 Inboun	d Applica	tion Group
Name		Packets	Data (MB)	Throughput (kbps)		Flows	RTT (ms)
[-] Hide Details				Average	Max		
GFI Products		1362698153	1919432.337	473.03	614040.34	1653	128
Social Networking		240479290	300250.544	933.77	29746.08	547	134
<u>Web</u>		446026750	206028.255	46.15	335043.23	17188	132
[+] Show Details	Packets	Data (MB)	Average	ut (kbps) Max	Flows		
	240205670	200002 204		7.7-77	454		
YouTube (udp)	240305670	300093.384		29746.08	464		
Twitter	86144	52.228	5.42	1089.86	39		
Snapchat (udp)	37443	49.479	506.17	3771.44	8		
Instagram (udp)	39279	45.374	576.70	2323.03	5		
	9090	8.754	60.19	845.84	18		
LinkedIn		0.792	51.10	119.90	5		
<u>LinkedIn</u> <u>Facebook Chat</u> (udp)	707	0.792	51.10		_		

The data reveals that YouTube emerges as the primary contributor to spikes, accounting for 99% of social networking usage. A closer look reveals that 80% of this usage originates from just three users.



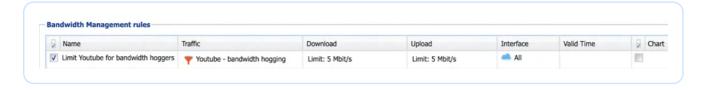


Given this scenario, creating a tailored policy for YouTube usage by these specific hosts within KerioControl can be achieved by following these steps:

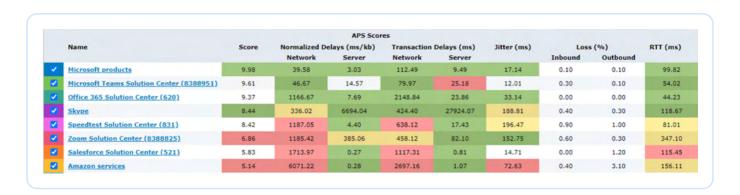
Create a content filtering rule:



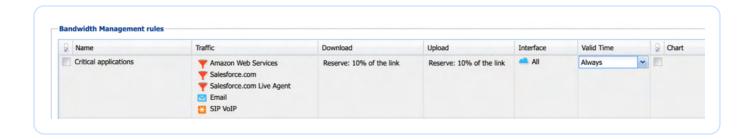
• Establish a corresponding QoS policy utilizing the previously devised content rule:



#2 Reserving throughput for critical applications



As depicted in the GFI ClearView image, Salesforce and Amazon services indicate subpar application performance, earning a 5 out of 10 rating. This can likely be attributed to insufficient available bandwidth during peak times, largely due to less critical applications consuming resources. Mitigate this concern by configuring a dedicated QoS policy within KerioControl:





Similarly, you can configure policies for other critical applications like Email, SIP VoIP traffic, video conferencing tools, etc. It is important to note that you can use this to reserve bandwidth for custom applications or services that you might be offering to the public as well. In such case, if you have a traffic rule performing NAT-ing for your DMZ, you can reserve bandwidth for all data that falls within that traffic rule.

Conclusion

Just as an orchestra requires both vision and execution to create a masterpiece, so too does network security demands the collaboration of these two exceptional solutions. GFI ClearView's watchful gaze identifies vulnerabilities and patterns, while GFI KerioControl's swift responses ensure that the network's rhythm remains unbroken. This dynamic duo not only safeguards against threats but also empowers administrators to orchestrate peak performance, ensuring a network that thrives under the spotlight.

Together, GFI ClearView and GFI KerioControl epitomize the synergy of insight and action, creating a safeguarded, high-performance network that stands as a testament to modern cybersecurity excellence.

Try GFI Clearview free for 30 Days

